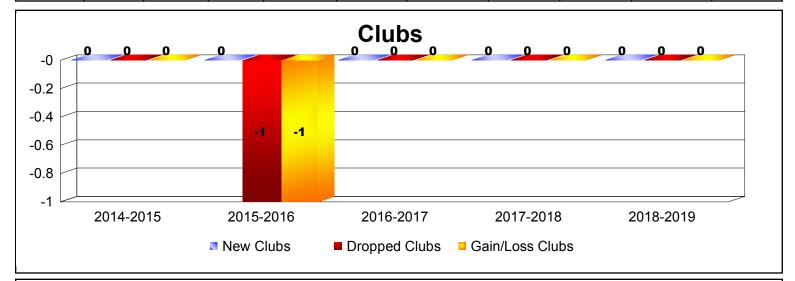
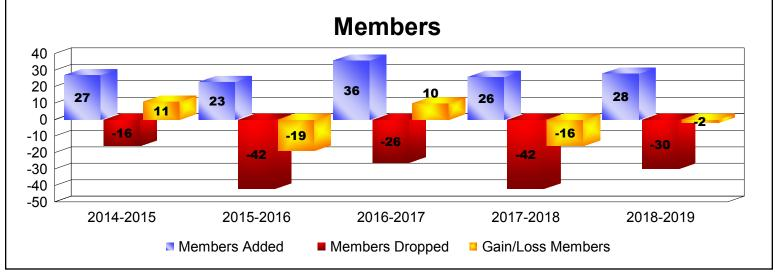
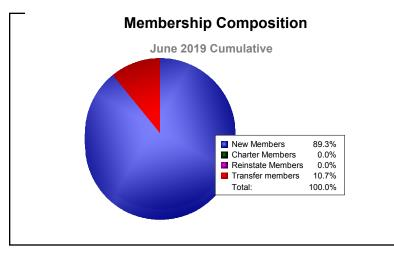
District 19 F IDAHO

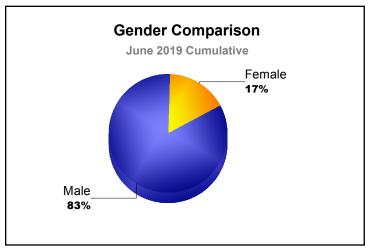
As of June 2019 Cumulative

Year	New Clubs	Dropped Clubs	Gain/ Loss Clubs	New Members	Charter Members	Reinstate Members	Transfer Members	Total Member Added	Total Members Dropped	Gain/ Loss Members
2014-2015	0	0	0	25	0	0	2	27	-16	11
2015-2016	0	-1	-1	22	0	0	1	23	-42	-19
2016-2017	0	0	0	30	0	1	5	36	-26	10
2017-2018	0	0	0	26	0	0	0	26	-42	-16
2018-2019	0	0	0	25	0	0	3	28	-30	-2
Average	0	0	0	26	0	0	2	28	-31	-3



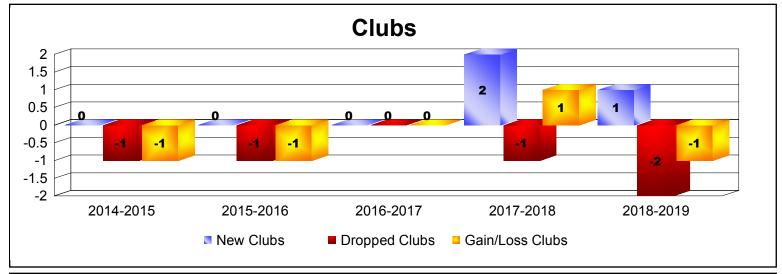


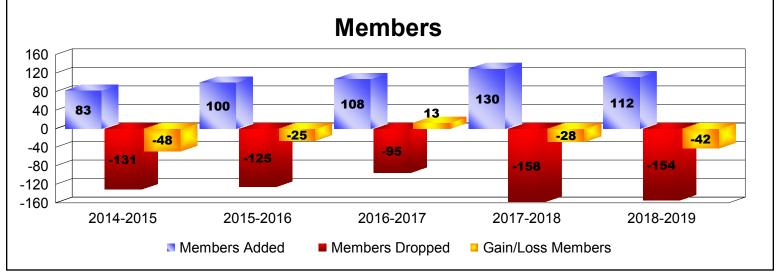


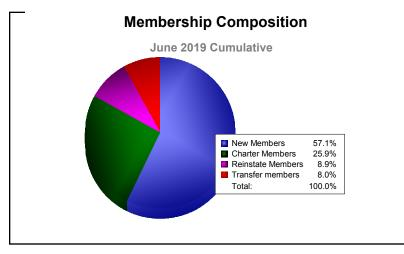


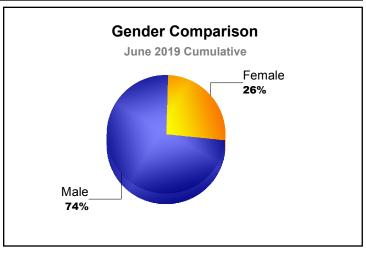
MBR0065 Page 1 of 2 10/3/2019 3:06:58PM

Year	New Clubs	Dropped Clubs	Gain/ Loss Clubs	New Members	Charter Members	Reinstate Members	Transfer Members	Total Member Added	Total Members Dropped	Gain/ Loss Members
2014-2015	0	-1	-1	73	0	5	5	83	-131	-48
2015-2016	0	-1	-1	85	1	12	2	100	-125	-25
2016-2017	0	0	0	104	0	2	2	108	-95	13
2017-2018	2	-1	1	72	52	3	3	130	-158	-28
2018-2019	1	-2	-1	64	29	10	9	112	-154	-42
Average	1	-1	0	80	16	6	4	107	-133	-26









MBR0065 Page 2 of 2 10/3/2019 3:06:58PM